



Developing Resources in and above the ground

GOLDQUEST TSXV: GQC

Gold and Copper Development in the Dominican Republic

September 2014

FORWARD LOOKING STATEMENT AND QUALIFIED PERSON

Statements contained in this presentation that are not historical facts are forward-looking information that involves known and unknown risks and uncertainties. Forward-looking statements in this presentation include, but are not limited to, statements with respect to the merits of the Company's mineral properties, mineral resource estimates, and the Company's plans, exploration programs and studies for its mineral properties, including the timing of such plans, programs and studies. In certain cases, forward-looking statements can be identified by the use of words such as "plans", "has proven", "expects" or "does not expect", "is expected", "potential", "appears", "budget", "scheduled", "estimates", "forecasts", "at least", "intends", "anticipates" or "does not anticipate", or "believes", or variations of such words and phrases or state that certain actions, events or results "may", "could", "would", "should", "might" or "will be taken", "occur" or "be achieved".

Forward-looking statements involve known and unknown risks, uncertainties and other factors which may cause the actual results, performance or achievements of the Company to be materially different from any future results, performance or achievements expressed or implied by the forward-looking statements. Such risks and other factors include, among others, risks related to uncertainties inherent in the estimation of mineral resources; commodity prices; changes in general economic conditions; market sentiment; currency exchange rates; the Company's ability to continue as a going concern; the Company's ability to raise funds through equity financings; risks inherent in mineral exploration; risks related to operations in foreign countries; future prices of metals; failure of equipment or processes to operate as anticipated; accidents, labor disputes and other risks of the mining industry; delays in obtaining governmental approvals; government regulation of mining operations; environmental risks; title disputes or claims; limitations on insurance coverage and the timing and possible outcome of litigation. Although the Company has attempted to identify important factors that could affect the Company and may cause actual actions, events or results to differ materially from those described in forward-looking statements, there may be other factors that cause actual results and future events could differ materially from those anticipated in such statements. Accordingly, do not place undue reliance on forward-looking statements. All statements are made as of the date of this presentation and the Company is under no obligation to update or alter any forward-looking statements.

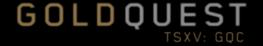
Forward-looking statements are based on assumptions that the Company believes to be reasonable, including expectations regarding mineral exploration and development costs; expected trends in mineral prices and currency exchange rates; the accuracy of the Company's current mineral resource estimates; that the Company's activities will be in accordance with the Company's public statements and stated goals; that there will be no material adverse change affecting the Company or its properties; that all required approvals will be obtained and that there will be no significant disruptions affecting the Company or its properties.

Certain technical information in this presentation was taken from the technical report entitled "A Mineral Resource Estimate for the Romero Project, Tireo Property, Province of San Juan, Dominican Republic" dated December 13, 2013 (effective date of resource is October 29, 2013), prepared by B. Terrance Hennessey, P.Geo., Ing. Alan J. San Martin, MAusIMM (CP) and Richard M. Gowans, P.Eng. of Micon International Limited, and is subject to all of the assumptions, qualifications and procedures described therein.

Mineral resources that are not mineral reserves do not have demonstrated economic viability. There is no certainty that the mineral resources will be categorized as mineral reserves.

Jeremy K. Niemi, P.Geo., VP Exploration, GoldQuest Mining Inc., is the Qualified Person who supervised the preparation of the exploration technical data in this presentation.

Please refer to the Company's most recent Management's Discussion & Analysis (available at www.sedar.com) for further information regarding the Company's mineral resources.



WHY GoldQuest?

EXPERIENCE



- Experienced Board & Management with proven development success in the DR
- In the Dominican Republic ("DR") mining friendly jurisdiction
- C\$8.2 M in treasury (End Q2 2014)

DEVELOPMENT

The ROMERO PROJECT

INDICATED 2.4M oz. Gold Eq. INFERRED 0.8M oz. Gold Eq.

Romero discovery May 2012

- NI 43-101 Resource Oct 2013
- PEA completed - May 2014
- 90,000 ounces of gold per year at AISC* of <u>\$353/oz</u>

EXPLORATION

The TIREO PROJECT

Aggressive 2014 Exploration Program

- COMPLETED ZTEM Airborne Survey (March 2014)
- Ground Induced Polarization ("IP") program in progress

GOLDQUES

10,000m drill program currently in progress

*All In Sustaining Costs ("AISC")

GoldQuest: History of Discovery in the DR

2006	Discovered ROMERO SOUTH					
2009	Maiden Resource at LAS ANIMAS (Copper/Gold) Drilling incl. 142 m @ 2.5 g/t Au, 2.59% Cu 					
2010	 Maiden Resource at ROMERO SOUTH (Copper/Gold) Inferred Resource 0.3 million ounces of gold equivalent Drilling incl. 26 m @ 11 g/t gold 					
2012	Discovery of ROMERO					
CONCERNS OF	Incl. 235m @ 7.9 g/t gold and 1.4% copper					
	 Raised over \$20 million to fast track discovery 					
2013	Maiden Resource at ROMERO (incl. Romero South)					
	 Indicated resource 2.4 million ounces of gold eq. 					
alter and	 Inferred resource 0.8 million ounces of gold eq. 					
	 Preliminary Economic Assessment (PEA) initiated 					
	 C\$8.2 million cash in hand (End Q2 2014) 					
2014	First ever airborne Electro Magnetic survey completed					
May 2014	2014 drilling program initiated for TIREO					
May 2014	Positive PEA completed for ROMERO					
Aug 2014	Increased Land Package by 21% for TIREO					

GoldQuest: Focused in Western DR Romero Project Santo Domingo 240.000 mE 250.000 ml THE ROMERO PROJECT La Bestia **Development** May 2012 – May 2014 Discovery > NI 43-101 > PEA The Romero Project Gold/Copper Mineral Resource THE TIREO PROJECT Exploration ZTEM AIRBORNE SURVEY EXTENTS 2014 Exploration Program CONCESSIONS GRANTED (6,750 hectares) ZTEM > Map/IP > Drill CONCESSIONS UNDER APPLICATION (10,411 hectares) NEW APPLICATIONS (3,680 hectares) Loma Viejo Pedro TOTAL CONCESSION AREA: 20,841 hectares Thorough knowledge of Romero increases odds 10 km 5 km Jengibre **GoldQuest Tireo Project Concession Map** of discovery in highly GOLDQUEST prospective district TSXV: GOC Date: August 14, 2014 www.goldquestcorp.com

The ROMERO PROJECT – Road – Camp – Hydro-electric

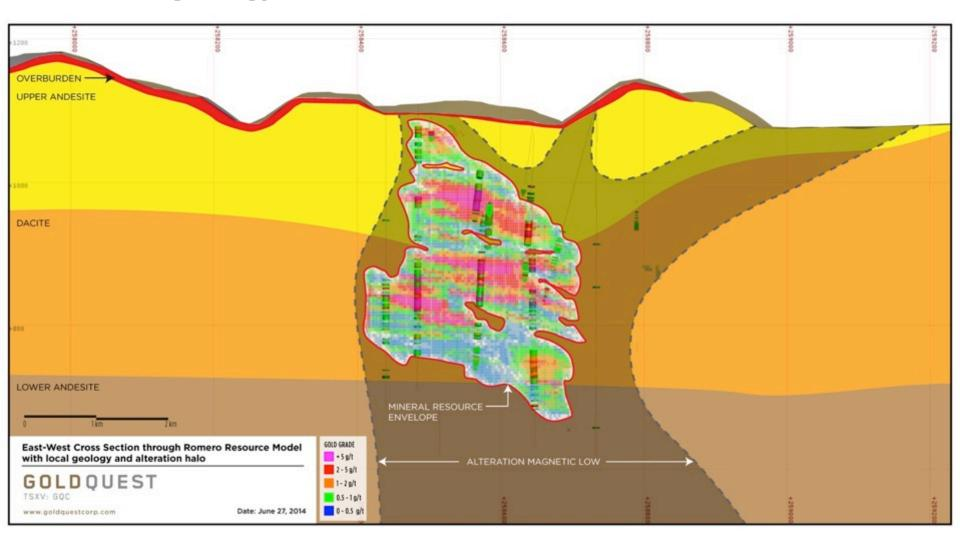
ROMERO DISCOVERY



HONDO VALLE VILLAGE

EXPLORATION CAMP

East-West Cross Section through Romero Resource Model with local geology and alteration halo





THE ROMERO PROJECT – Mineral Resource Statement

National Instrument 43-101 Compliant Mineral Resource

Category	Zone	Tonnes	Au (g/t)	Cu (%)	Zn (%)	Ag (g/t)	AuEq (g/t)	Au Ounces	AuEq Ounces
Indicated	Romero	17,310,000	2.55	0.68	0.30	4.0	3.81	1,419,000	2,123,000
	Romero South	2,110,000	3.33	0.23	0.17	1.5	3.8	226,000	258,000
Total Indicated Resources		19,420,000	2.63	0.63	0.29	3.7	3.81	1,645,000	2,381,000
Inferred	Romero	8,520,000	1.59	0.39	0.46	4.0	2.47	437,000	678,000
	Romero South	1,500,000	1.92	0.19	0.18	2.3	2.33	92,000	112,000
Total Inferred Resources 10,02		10,020,000	1.64	0.36	0.42	3.8	2.45	529,000	790,000

Mineral Resources for Romero and Romero South Estimated by Micon International Limited. Technical Report Published December 13th 2013(Effective date October 29, 2013). Please refer to the Company's most recent Management's Discussion & Analysis (available at www.sedar.com) for further information regarding the Company's mineral resources.

The metal prices assumed for this calculation were; Au=US\$1,400/oz, Ag=US\$22.50/oz; Cu=US\$3.18/lb and Zn=US\$0.95/lb

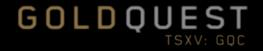
Metal value = (Au g/t x Au price) + (Ag g/t x Ag price) + (Cu % x Cu price) + Zn % x Zn price)

Applying unit adjusting factors to prices, we have:*

 $Metal \ Value_{in-situ} = (Au \ g/t \ x \ US\$45.01) + (Ag \ g/t \ x \ US\$0.72) + (Cu \ \% \ x \ US\$70) + (Zn \ \% \ x \ US\$21)$

 * - Gold and silver units are in ppm and copper and zinc prices are in weight %

Value of Gold Eq. in GoldQuest's market cap (Indicated Resources only. circa \$7/oz)



THE ROMERO PRELIMINARY ECONOMIC ASSESSMENT

Announced May 2014


90,000 oz/yr Gold only – 15.6 Mlbs copper credited against costs • AISC of \$353/oz*

*AISC All In Sustaining Costs ("AISC") includes all site costs, treatment and refining charges royalties and sustaining capital

3,800 tpd underground bulk mine plan producing copper and gold concentrates – 15 year mine life, with post tax NPV (5%) of \$294 million & 15.1% IRR, based on \$334 million up-front capital and \$40 million sustaining capital (unoptimized)

Once built, Romero has the potential to be one of the lowest cost gold producers





THE ROMERO PROJECT – The Numbers

PRODUCTION DATA MINE LIFE (at \$1300/oz Gold & \$3.25/lb. of Copper)			Per year	Life of Mine	
				15 years	
PRODUCTION	Tonnes	t.	1.38 million	18.46 million	
(80% indicated)	Gold grade	g/t		2.69	
	Copper grade	%		0.61	
	Payable gold	ounces	90,000	1.26 million	
	Payable copper	lbs	15.6 million	213.7 million	
	Gold & Copper	ounces gold equiv.	129,000	1.75 million	
CAPITAL COSTS		Pre-production		\$334 million	
		LOM sustaining capital		\$40 million	
		Total Capital Cost		\$374 million	

OPERATING COSTS	Per ounce of gold production	Gold only*
	Average annual production	90,000
	On-site cash operating costs	\$153
	Transportation & Treatment/Refining	\$147
	Royalties	\$21
	Sustaining Capital	\$32
	All-in sustaining operating costs	\$353

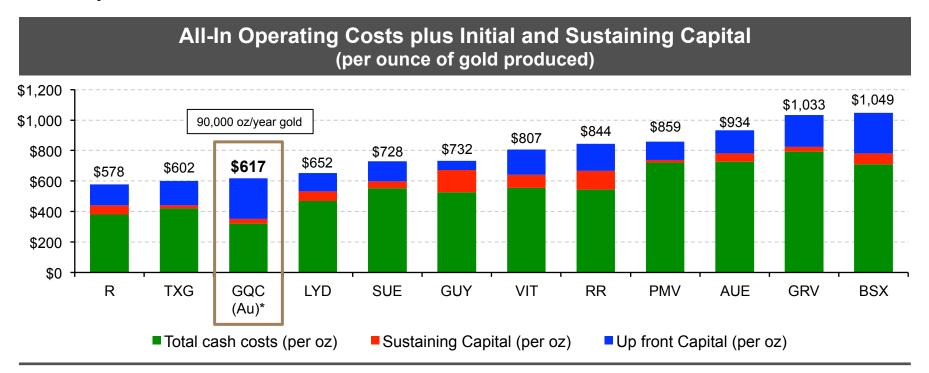
*net of copper by-products

NET PRESENT VALUE & IRR	Pre tax	Post tax
Net Present value @ 5% discount rate	\$471 million	\$294 million
Net Present value @ 8% discount rate	\$318 million	\$176 million
IRR	19.7%	15.1%
GoldQuest's Market Cap (net of cash)		C\$16.5 million



THE ROMERO PROJECT

Higher "up front" capex (resulting in lower IRRs) mitigated by low All-In Sustaining Costs (AISC). The Romero project compares well within peer group of project developers



Going forward:

- Optimization of PEA
- Seeking further ounces in district (Tireo Project)

* Romero project at 90,000 oz/year gold only (costs net of by-products)



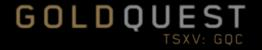
THE TIREO PROJECT – How does Romero help to find more GOLD?

	RESISITIVITY	IP CHARGEABILITY	MAG	MAPPING
	LOW	HIGH	LOW	RHYOLITES + ALTERATION
ROMERO —				ALTERATION
ROMERO SOUTH				
	Deposits are found in	Deposits found within	Deposits are found in	Deposits are close to

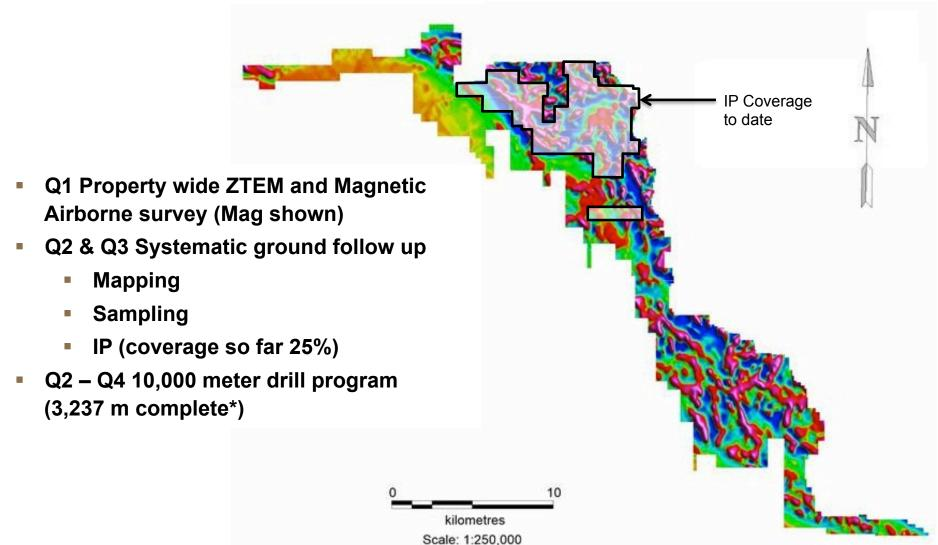
Deposits are found in resistivity lows (in pink) Due to altered host rocks Deposits found within chargeability highs (in pink) Due to the presence of sulphides

Deposits are found in magnetic lows (in blue) Due to hydrothermal magnetite destruction

Deposits are close to rhyolite (shown in pink)



TIREO PROJECT 2014 PROGRAM

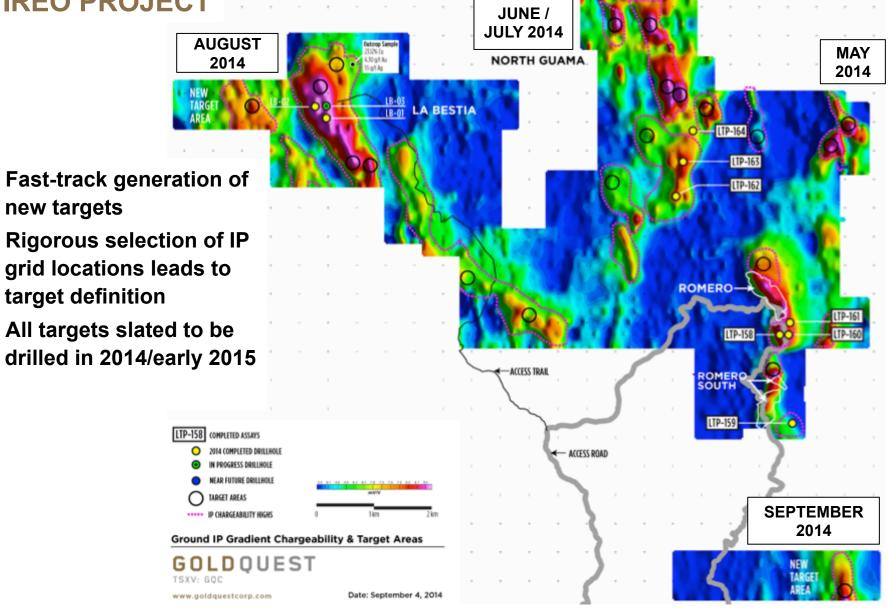


GOLDQUE

ISXV:

* As of September 4, 2014

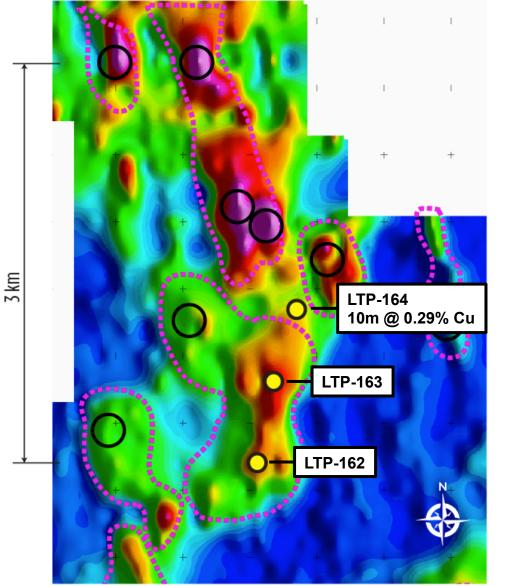
TIREO PROJECT



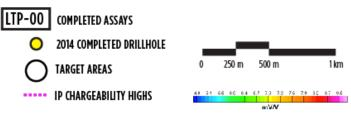
GOLDQUES

TSXV: GQC

TIREO PROJECT – North Guama Targets

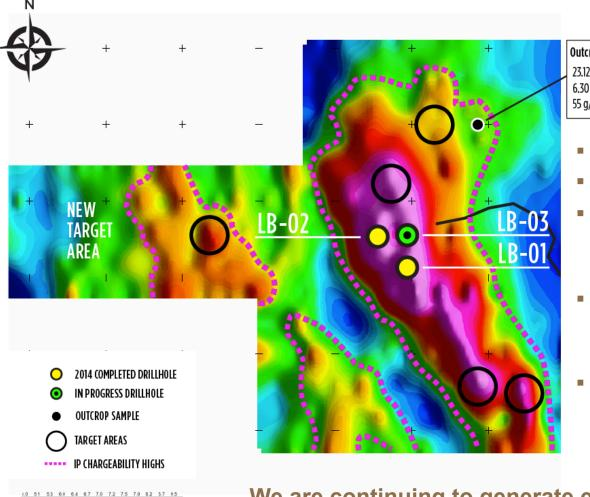


- Intersected Copper zone
- New hydrothermal system discovered
- 3km long target zone
- Directly along trend from Romero
- Highest chargeabilities on property





TIREO PROJECT – La Bestia Targets



Outcrop Sample 23.12% Cu 6.30 g/t Au 55 g/t Ag

- Currently drilling target
- Largest target on property
- Two parallel target areas each over 2km long and up to 1 km wide
- Sulphide mineralization and favourable alteration at surface
- High Cu + Au samples from outcrops

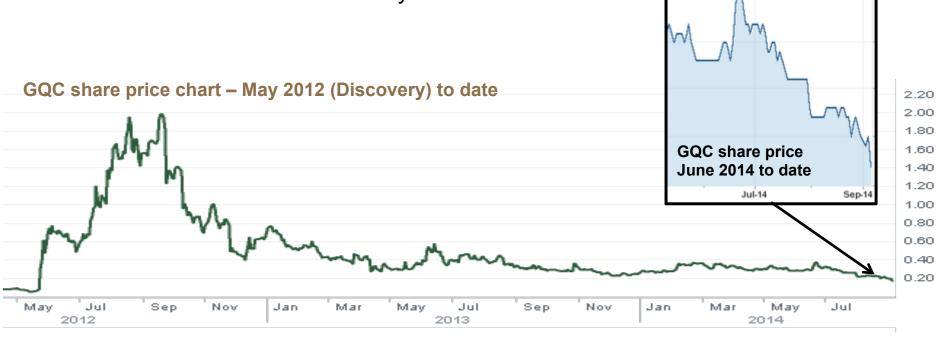
0 250 m 500 m 1 km

We are continuing to generate excellent targets with 75% of the property yet to be systematically explored



Why GoldQuest?

- We discovered Romero [\$471M Pre-tax NPV (5%) underpins valuation]
- We are valued at only \$7/oz of M&I gold (net of cash)
- We have \$8.2 million cash
- We have the largest and most prospective land package in the Tireo formation
- We know how to find hydrothermal systems
- We are drilling
- Lowest valuation since discovery



GOLDO

Corporate Information

SHARE PRICE*	\$0.17
3 YEAR RANGE*	\$2.03 - \$0.04
SHARES OUTSTANDING*	145,755,044
FULLY DILUTED SHARES*	158,611,207
NET MARKET CAPITALIZATION*	C\$24.7 million
CASH & CASH EQUIVALENTS**	C\$8.2 million
** **	

* As at September 4, 2014 ** As at June 30, 2014

Directors

Bill Fisher, Executive Chairman Julio Espaillat Florian Siegfried Patrick Michaels Frank Balint

Management

Julio Espaillat, CEO Paul Robertson, CFO Jeremy Niemi, VP, Exploration

GoldQuest Mining Corp. 155 Wellington St W., Suite 2920

Toronto ON, Canada M5V 3H1 Tel: 416-583-5606 investorrelations@goldquestcorp.com www.goldquestcorp.com @GQCmining

APPENDIX A: Social & Environment

"We pride ourselves in being an active member in the communities in which we operate. We have a common goal and vision for creating lasting communities and relationships, which is key to ensuring a sustainable future here in the Dominican Republic." – Julio Espaillat, CEO

COMMUNITY

- Constructed 1st Chuch in Hondo Valle
- Established village Medical Clinic
- Sponsors local San Juan softball team
- We employ locally

EDUCATION

- Built the 1st Primary School in Hondo Valle
- Active Supporter of Cotui University Geology Dept.
 - Established GQC BSc. Scholarship program
 - 2013 2 Geology Scholars

ENVIRONMENT

- We operate with a very low footprint
- We protect and respect our environment
- Water monitoring & testing program in place

GOLDQUEST Our Neighbours. Our Environment. Our Community.