

Gold and Copper in the Caribbean

An Emerging Mine Developer with Exploration Upside

TSXV: GQC ———





January 2022

FORWARD-LOOKING STATEMENTS

Statements contained in this presentation that are not historical facts are forward-looking information that involves known and unknown risks and uncertainties. Forward-looking statements in this presentation include, but are not limited to, statements with respect to the pre-feasibility study for the Romero Project (the "PFS"), the results of the PFS, including the mine plan, the production schedule, infrastructure, capital and operating costs and financial analysis, opportunities to enhance the project economics, the advancement of Romero, the potential of the remaining resources and surrounding area, opportunities for growth beyond the mine plan, plans for Romero South, interpretation of the results of the PFS, the merits of the Company's mineral properties, mineral reserve and resource estimates, the Dominican Republic and the Company's plans, exploration programs and studies for its mineral properties, including the timing of such plans, programs and studies. In certain cases, forward-looking statements can be identified by the use of words such as "plans", "proposed", "has proven", "expects" or "does not expect", "is expected", "upside", "potential", "appears", "budget", "scheduled", "estimates", "forecasts", "goal", "at least", "intends", "anticipates" or "does not anticipate", or "believes", or variations of such words and phrases or state that certain actions, events or results "may", "could", "would", "might" or "will be taken", "occur" or "be achieved".

Forward-looking statements involve known and unknown risks, uncertainties and other factors which may cause the actual results, performance or achievements of the Company to be materially different from any future results, performance or achievements expressed or implied by the forward-looking statements. Such risks and other factors include, among others, the assumptions and risks associated with the results of the PFS; commodity prices; changes in general economic conditions; market sentiment; currency exchange rates; the Company's ability to continue as a going concern; the Company's ability to raise funds through equity financings; risks inherent in mineral exploration; risks related to operations in foreign countries; future prices of metals; failure of equipment or processes to operate as anticipated; accidents, labor disputes and other risks of the mining industry; delays in obtaining governmental approvals; government regulation of mining operations; environmental risks; title disputes or claims; limitations on insurance coverage and the timing and possible outcome of litigation. Although the Company has attempted to identify important factors that could affect the Company and may cause actual actions, events or results to differ materially from those described in forward-looking statements, there may be other factors that cause actions, events or to be as anticipated, estimated or intended. There can be no assurance that forward-looking statements will prove to be accurate, as actual results and future events could differ materially from those anticipated in such statements. Accordingly, do not place undue reliance on forward-looking statements. All statements are made as of the date of this presentation and the Company is under no obligation to update or alter any forward-looking statements.

Forward-looking statements are based on assumptions that the Company believes to be reasonable, including expectations regarding mineral exploration and development costs; expected trends in mineral prices and currency exchange rates; the accuracy of the Company's current mineral resource estimates; that the Company's activities will be in accordance with the Company's public statements and stated goals; that there will be no material adverse change affecting the Company or its properties; that all required approvals will be obtained and that there will be no significant disruptions affecting the Company or its properties.

Certain technical information in this presentation was taken from the press released dated September 27, 2016 announcing the results of the Romero Project PFS.

The technical information in this presentation related to the PFS is based on information prepared by Mr. Makarenko, P.Eng. and Ms. McLeod, P.Eng. of JDS Energy & Mining Inc. ("JDS"), who are each a Qualified Person and independent of the Company as defined by NI 43-101.

Jeremy K. Niemi, P.Geo., VP Exploration of the Company, is the Qualified Person who supervised the preparation of the technical information related to exploration in this presentation.

Please refer to the Company's most recent Management's Discussion & Analysis (available at www.sedar.com) for further information regarding the Company and its mineral properties.

All values are in U.S. Dollars unless otherwise stated.



GOLDQUEST (GQC.V) A Growth Company

Developing – Romero Discovery

- Multi-million oz. Au/Cu discovery in 2012
- Latest PFS Nov. 2016: 28% IRR, NPV (5%) US\$202 million
- Exploitation License approved by Mines Ministry Jan 2018
- Awaiting Presidential Approval
- EIA/BFS to follow Approval

Exploring – Discovery in 2017

- The 50-km long belt includes Romero
- Many drill-ready targets planned
- Cachimbo: Gold-Rich Polymetallic Discovery (2017)
 - 5 m @ 14 g/t gold, 74 g/t silver, 12% zinc, 1 % copper
 - 21 m @ 10 g/t Au Eq.

Well Financed & Efficient

GOLDQUEST

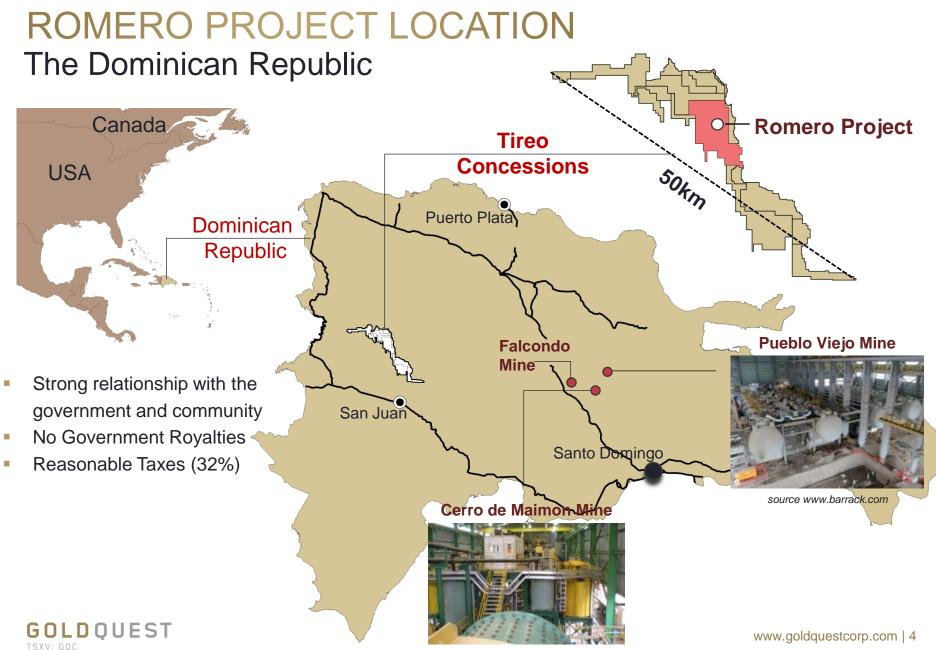
TSXV: GOC

- Major shareholder: AGNICO EAGLE
- +C\$15 million cash-in-hand (Sept 2020)
- Careful with funds (discovery costs to date = \$10/oz)

Accelerating News-flow – Post Exploitation License

 Feasibility study, ESIA, permitting, owners team, financing and targeted drilling





source www.perilya.com/au

MANAGEMENT TEAM Veteran Team with DR experience



Nickel

Paul Robertson, CA, CPA

Former CFO DeBeers
Canada

Former CFO Grayd Resources (acquired by

Agnico Eagle)


CFO



Felix Mercedes

Country Manager

Director of Mining & Petroleum Chamber in the DR



GOLDQUEST TSXV: GOC

BOARD OF DIRECTORS Technical & Financial Expertise



Bill Fisher, P.Geo

Non-Executive Chairman

- Former CEO Globestar
- Chairman Aurelian
- VP Exploration of Boliden



Julio Espaillat, M.Eng

Director

- Retired as full-time CEO Q3 '17
- Former Country Manager Globestar



Florian Siegfried, MBA

Director

Finance executive and fund manager >15 years mining experience



Frank Balint

Director


 Mining executive >35 years including INMET



Patrick Michaels

Director

Finance executive with extensive experience in mining finance



Diverse

 A combination of expertise with member from the Canada, Dominican Republic, and Switzerland

GOLDQUEST TSXV: GOC

GOLDQUEST'S PRESENT STRATEGY

DR - Push for Exploitation license


License = 75 years with tax stability agreement for 25 years Immediate acceleration of ESIA and FS work upon receipt

Non - DR Business Development - Seeking projects to invest

Target : gold, copper, other opportunities Target : North, Central and South America

Conserve Cash until Exploitation License is received

Burn rate reduced to a minimum Reduced personnel at this time





GOLDQUEST'S ROMERO GOLD/COPPER MINE Prefeasibility Study (to be upgraded in BFS)



- Currently in the permitting phase to achieve Exploitation License
- Preliminary Feasibility Study (PFS) published November 11th, 2016

GOLDOUEST

* Net Present Value ("NPV"), Internal Rate of Return ("IRR"), All-In Sustaining Costs ("AISC")

** Gold Equivalent ("AuEq.") ounces are calculated as follows: Au oz. payable + ((Cu lbs. payable * \$2.50/lb.) + (Ag oz. payable * \$20/oz.))/\$1,300 oz.)

THE ROMERO PROJECT PFS: Responsible Mine Design

Minimal Surface Impact

 Small surface footprint over underground mine, thus minimal affect on landscape

Return Wasterock Underground

Wasterock will be returned underground as backfill

No use of Cyanide or other Contaminates

 A gold/copper concentrate product will be shipped to international smelters

No use of Water from the San Juan River

Run-off water recirculated to supply mine's needs

Compact & Inert Dry Stack Tailings

- No use of tailing ponds or dam structures
- Will be filtered, dried & placed in a dry stack storage facility designed with to be seismic & hurricane resistant

And more...

GOLDOUEST

- Ventilation fans will be located underground to reduce noise
- No relocation of local Hondo Valle Village, or any settlements
- For more detail see GQC's PFS (November, 2016)

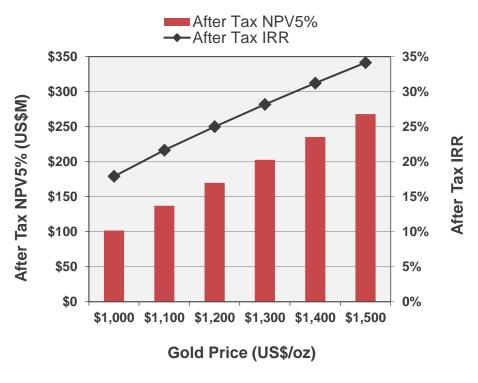


ROMERO MINE 2016 PFS Highlights

Low Capex, High IRR, Scalable Deposit

PFS Summary Results At US\$1300 Au / US\$2.50.lb Cu							
Start-Up CAPEX	\$158M						
Sustaining CAPEX	\$92M						
Throughput	2,800 tpd						
Mining Method	Underground LHOS & Cut and Fill						
Life of Mine	7.3 Years						
Head Grade AuEq	5 g/t AuEq						
Annual Production	109Koz AuEq						
Recoveries	Gold - 78% Copper - 95%						
All in Sustaining Cash Costs	US\$595/oz						
After Tax NPV*	\$203M						
After Tax IRR *	28%						

After-Tax NPV & IRR Sensitivity to Gold Price



Robust at Significantly Lower Metal Prices and Excellent Leverage to Higher Prices

** Gold Equivalent ("AuEq.") ounces are calculated as follows: Au oz. payable + ((Cu lbs. payable * \$2.50/lb.) + (Ag oz. payable * \$20/oz.))/\$1,300 oz.)



^{*} Pre-feasibility Study ("PFS"), Net Present Value ("NPV"), Internal Rate of Return ("IRR"), All-In Sustaining Costs ("AISC")

ROMERO MINE

Gold-Copper Starter Mine

only considers 35% of current M&I Resource

Ventilation



Production Ramp

Remaining Mineral Resources Surface Portal Access Ramp

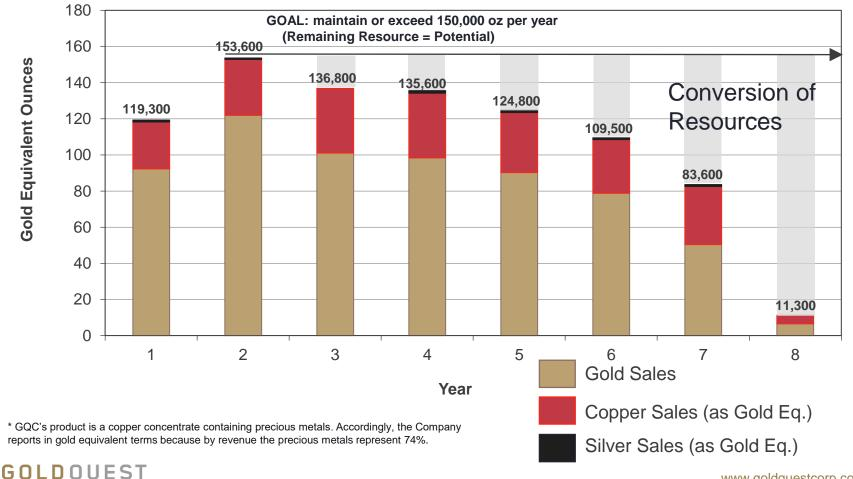
- 2,800 tpd 75% Longhole
- Large Stopes (up to 20m x 20m x 50m)
- Options to expand mine as metal prices rise

ROMERO MINE The Gold/Copper Concentrate

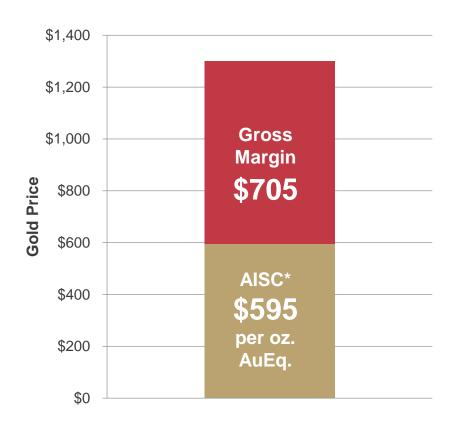


Starter Mine (35% of resource only)

Gold Equiv. Payable Oz.



ROMERO MINE All in Sustaining Costs (AISC)



|--|

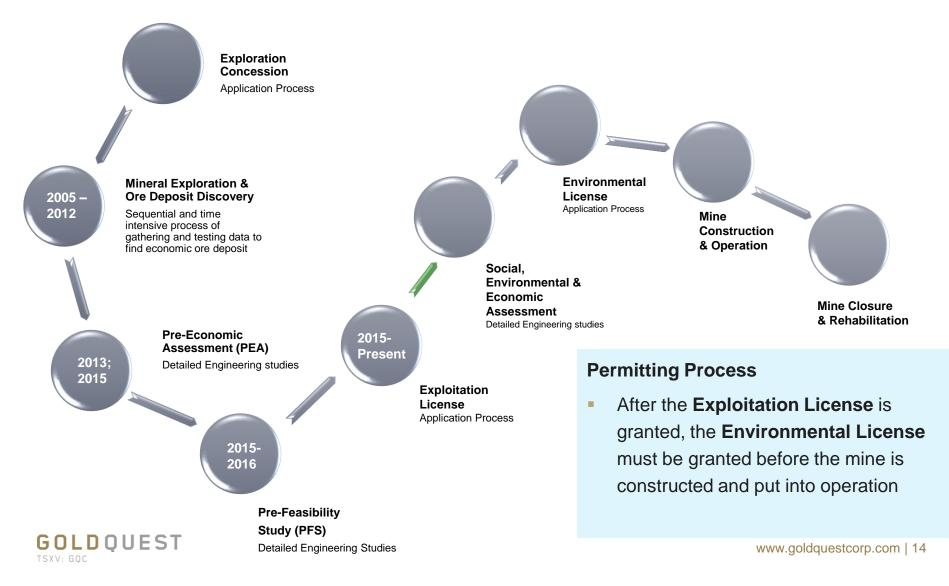
	LOM (\$/tonne)	LOM (\$/oz.)
Mining	\$27.7	\$222.4
Processing	\$11.6	\$93.1
Tailings Management	\$1.3	\$10.3
G & A (Site)	\$5.4	\$43.8
Total Cash Costs	\$46.0	\$369.6
Transportation & Refining	\$13	\$104.7
Royalties	\$1.9	\$14.9
Sustaining & Closure	\$13.1	\$105.5
All-in Sustaining Cost*	\$74	\$594.7

* All-in Sustaining Costs ("AISC") are presented less Corporate G&A

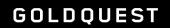
Note: Gold Equivalent ("AuEq.") ounces are calculated as follows: Au oz. payable + ((Cu lbs. payable * \$2.50/lb.) + (Ag oz. payable * \$20/oz.))/\$1,300 oz.)



GGQ DEVELOPMENT Permitting a Mine in the Dominican Republic

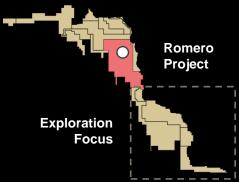




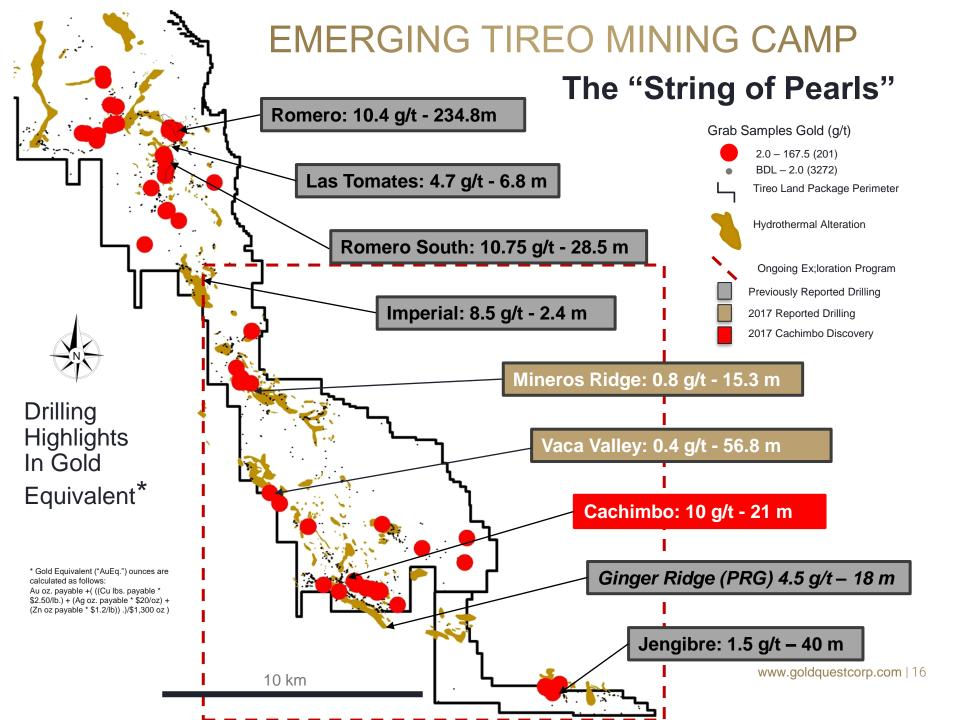


— TSXV: GQC —

EXPLORATION

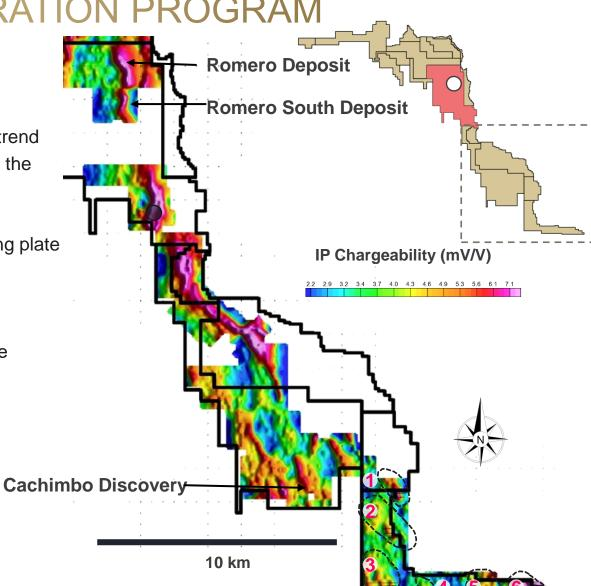


The Romero Project is only part of GoldQuest's emerging Tireo mining district



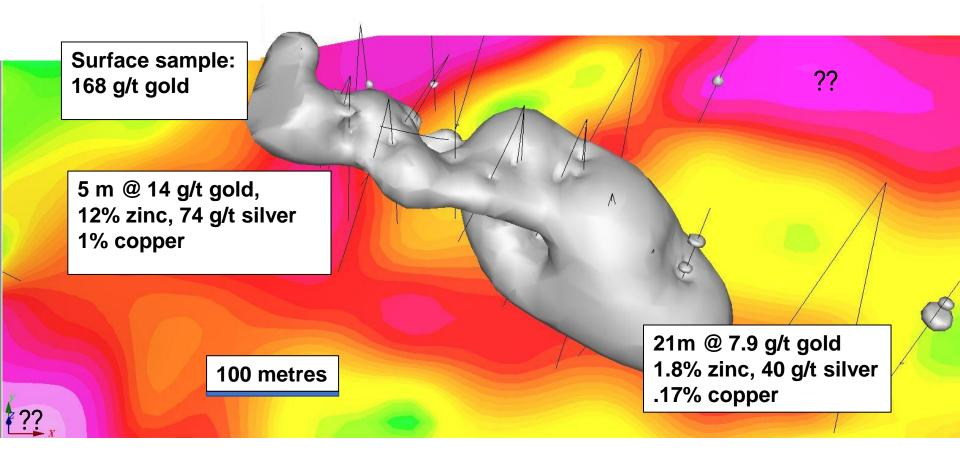
ONGOING EXPLORATION PROGRAM Exploring the Tireo Belt

- Targets occur along the mineralized trend hosting the Cachimbo Discovery and the Romero Deposits
- These deposits occur in clusters along plate boundaries – we are on the Atlantic/Caribbean boundary
- Target generation by "using the whole toolbox":
 - IP Chargeability
 - Detailed mapping
 - Rock types
 - Alteration
 - Airborne Mag/EM
 - Large scale soil sampling
 - Further drilling planned



GOLDQUEST'S CACHIMBO DISCOVERY

Romero style mineralization - Open in all directions



Upon receipt of Exploitation License

- 1. ESIA follow DR Ministry of Environment Terms of Reference
 - 1. Mine, Road, Power line, Port
 - 2. Develop existing Plan simple, benign, "starter mine" 7 Mt Reserve
 - 1. Project enhancement options
 - 2. Examine upgrading options for
 - 1. Resource base = 23 Mt resources vs. 7 Mt of reserve (30% conversation)
 - 2. New discoveries may be incorporated into mine plan (Cachimbo etc)
- 2. Stripped down Bankable Feasibility Study, based on lenders' criteria
- 3. Project financing
 - 1. Debt facilities
 - 2. Product off-take agreements
- 4. Reactivate exploration along 50 kms
 - 1. Cachimbo area
 - 2. Multiple untested targets have been on hold

GOLDQUEST MINING CORPORATION



An Emerging Developer with Exploration Upside We have the money - we have the projects!



GOLDQUEST

TSXV: GQC

THANKYOU

Management

Dave Massola Paul Robertson Felix Mercedes CEO CFO Country Manager

Market Capitalization**	~C\$77 M
Shares Outstanding Basic	259,442,384
Shares Outstanding Fully Diluted	282,911,884
Cash*	+14 M
Stock Price**	C\$0.30

* Cash (Actual) as of December 31st, 2021 **As of January 21st, 2022 close

Contact Info:

Dave Massola 1 (416) 583-5606 dmassola@goldquestcorp.com

Share Information

For up to date share information, please visit our website at www.goldquestcorp.com

Directors Bill Fisher Julio Espaillat Florian Siegfried Patrick Michaels Frank Balint

APPENDIX A: GOLDQUEST'S ROMERO PROJECT P.F.S.

Mineral Reserve & Resource Estimate

Romero Mineral Reserve Estimate

Mine Reserves	Tonnes	Au		Ag		Cu		Au Eq ⁽¹⁾	
(Cutoff \$70 NSR) ⁽²⁾		(g/t)	(oz)	(g/t)	(oz)	(%)	(M lb)	(g/t)	(oz)
Total Probable	7,031,000	3.72	840,000	4.33	980,000	0.88	136	4.9	1,117,000

Romero Mineral Resource Estimate

(1) Au equivalent metal prices: Au 1,300/oz Cu 2.50/b Ag 20.00/oz

(2) Cutoff NSR metal prices: Cu Au \$1,250/oz \$2.50/lb Ag \$17.00/oz; Recovery: Au-71.7 Cu-96.8 Ag-54.4, Payable: Au-90.0 Cu-96.5 Ag-95.0, TCRC: \$257.83/dmt, Cu concentrate 20%

Category	Zone	Tonnes	Au (g/t)	Cu (%)	Zn (%)	Ag (g/t)	AuEq (g/t)	Au Ounces	AuEq Ounces
Indicated	Romero	18,390,000	2.57	0.65	0.31	4.2	3.43	1,520,000	2,028,000
	Romero South	1,840,000	3.69	0.25	0.18	1.6	4.01	218,000	237,000
Total Indicated Mineral R	esources	20,230,000	2.67	0.61	0.30	4.0	3.48	1,738,000	2,265,000
Inferred	Romero	2,120,000	1.80	0.39	0.36	3.2	2.32	123,000	158,000
	Romero South	900,000	2.57	0.20	0.21	2.1	2.84	74,000	82,000
Total Inferred Mineral R	esources	3,020,000	2.03	0.33	0.32	2.9	2.47	197,000	240,000

(1) Effective data for the Mineral Resource is September 27, 2016

(2) Mineral Resources which are not mineral reserves do not have demonstrated economic viability. The estimate of Mineral Resources may be materially affected by environmental, permitting, legal, title, taxation, sociopolitical, marketing or other relevant issues.

(3) The quantity and grade of reported Inferred Resources in the estimation are uncertain in nature and there has been insufficient exploration to define these Inferred Resources as an Indicated or Measured Mineral Resource and it is uncertain if further exploration will result in upgrading them to an Indicated or Measured Mineral Resource category.

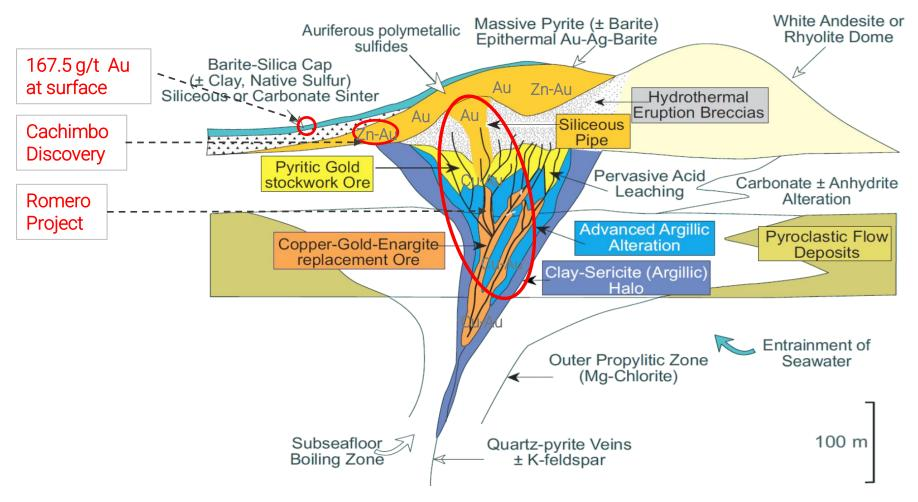
(4) Gold Equivalent Metal prices used were \$1,400/oz Au, \$20.00/oz Ag and \$2.50/lb Cu and recoveries of 78.1% for gold, 94.6% for copper and 58.6% for silver. (5) Columns may not calculate precisely due to rounding errors.

RESPONSIBLE MINING GoldQuest's CSR Commitment

- The inclusion of communities in our activities
- Implementation of sustainable environmental practices
- Active participation in the sustainable economic development of the area
- Commitment to the safety and health of employees and communities
- Operate in a transparent manner and with the central government and local government



GEOLOGICAL MODEL OF THE TIREO BELT Gold-Rich VMS Clan



www.goldquestcorp.com | 24

Image modified from Dubé, B; Gosselin, P; Mercier-Langevin, P; Hannington, M; Galley, 2007. Mineral deposits of Canada: a synthesis of major deposit-types, district metallogeny, the evolution of geological provinces, and exploration methods; by Goodfellow, W D (ed.); Geological Association of Canada, Mineral Deposits Division, Special Publication no. 5, 2007; p. 75-94